

3/2-WAY SOLENOID VALVE

49892013 49892014

230 V AC / 24 V DC

TECHNICAL DATA

Design and function

Connection: G 1/8" Directly operated seat valve with feather transfer to reserve. Turning on by long-term signal.

Nominal width: In neutral position is closed 1 and 2 is aired after 3. 1,3 mm Nominal flow: 50 l/min In switch position is passageway of 1 after 2.

Working pressure: 0...10 bar Switch time with 6 cash: 10/12 ms

Temperature area: -20°C up to max. +70°C

State kind tension: 24 V Achievement admission: 3 W

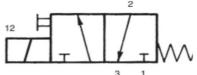
Protective kind: IP 65, DIN 40050

Weight: 140 g

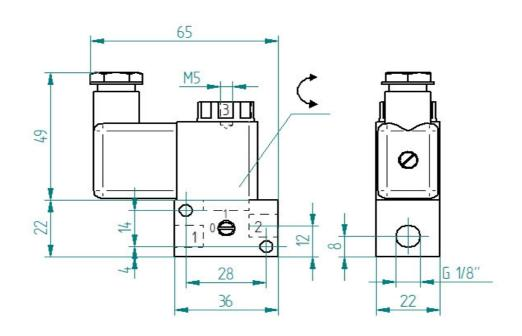
Materials: Case AL anodizes, steel rustproof, Ms, seals NBR Medium: filtered, oiled or not oiled compressed air

Art. Nr.	Voltage
49892013	230 V AC
49892014	24 V DC

Connection picture





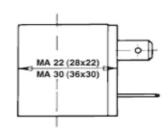


Valve magnet

MA 22 (22 mm) Dimensions: Achievement admission: DC 3 W DC 2,5 W

AC 5 VA AC 3 VA

± 10% ± 10% Tension tolerance:



05/2021